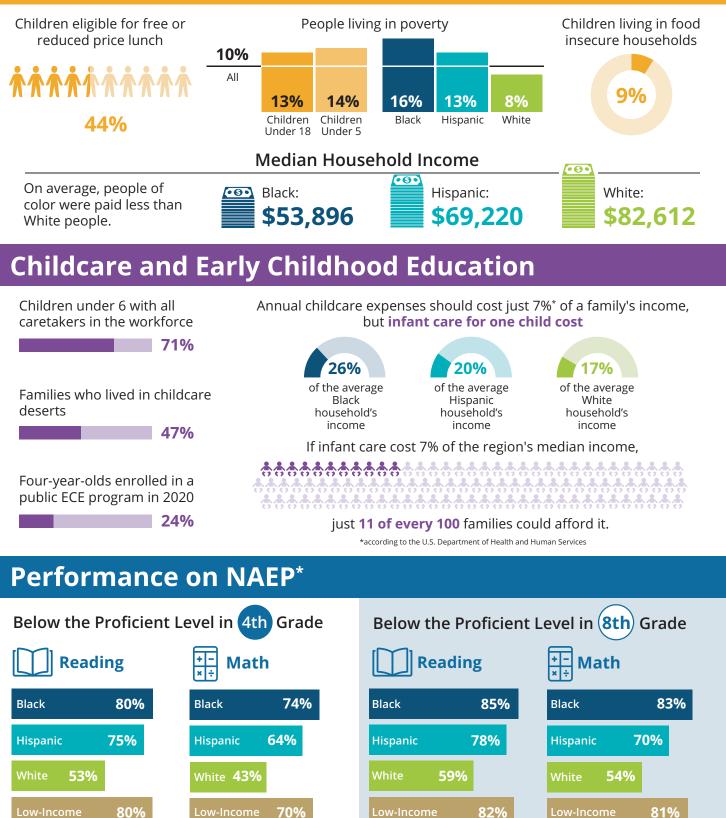
#### **Economic Vitality and Education in the South (EVES) The South's Pre-Pandemic Position** Virginia, 2019



## **Poverty and Food Insecurity**



Low-Income

\*National Assessment of Educational Progress

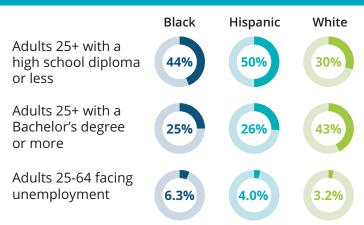
Low-Income

80%

#### **Economic Vitality and Education in the South (EVES)** The South's Pre-Pandemic Position Virginia, 2019



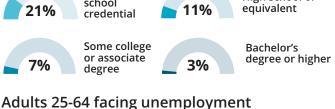
### **Attainment and the Workforce**

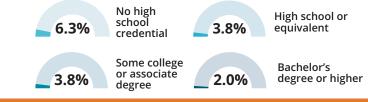


Adults 25-64 with higher attainment have a higher employment-to-population ratio they are more likely to be in the labor force.

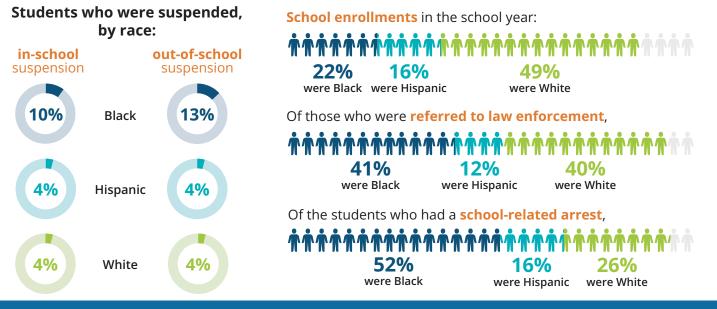
No high school credential	58%
High school or equivalent	69%
Some college or associate degree	75%
Bachelor's degree or higher	84

#### Adults 25+ with lower attainment earn less. No high school \$23,892 credential High school or \$32.366 equivalent Some college or \$40,071 associate degree Bachelor's \$61,529 degree Graduate or \$85.582 professional degree Adults 25+ living in poverty No high High school or school equivalent 21% 11% credential





# 2017-2018 School Discipline



%

The SEF Region includes AL, AR, DE, FL, GA, KY, LA, MD, MS, MO, NC, OK, SC, TN, TX, VA, WV ©Southern Education Foundation, 2022

southerneducation.org