Economic Vitality and Education in the South (EVES)

The South's Pre-Pandemic Position South Carolina, 2019

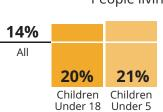


Poverty and Food Insecurity

Children eligible for free or reduced price lunch



62%



People living in poverty 23% 21% 9% Hispanic Black White Children living in food insecure households



Median Household Income

On average, people of color were paid less than White people.







Childcare and Early Childhood Education

Children under 6 with all caretakers in the workforce

69%

Families who lived in childcare deserts

42%

Four-year-olds enrolled in a public ECE program in 2020

53%

Annual childcare expenses should cost just 7%* of a family's income, but infant care for one child cost



Black household's income

of the average Hispanic household's income



of the average White household's income

If infant care cost 7% of the region's median income,



just 21 of every 100 families could afford it.

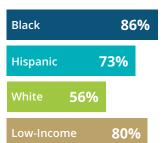
*according to the U.S. Department of Health and Human Services

Below the Proficient Level in (8th)

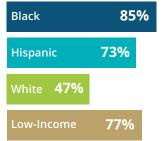
Performance on NAEP*

Below the Proficient Level in 4th Grade










Reading 87% Black Hispanic 76% 60% Low-Income 81%



Grade

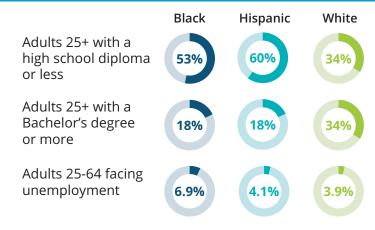
*National Assessment of Educational Progress

Economic Vitality and Education in the South (EVES)

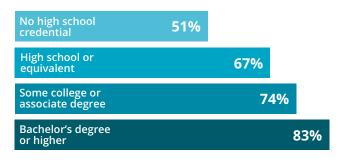
The South's Pre-Pandemic Position South Carolina, 2019




Attainment and the Workforce



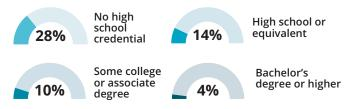
Adults 25-64 with **higher attainment** have a higher employment-to-population ratio — they are more likely to be in the labor force.



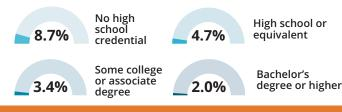
Adults 25+ with lower attainment earn less.



Adults 25+ living in poverty

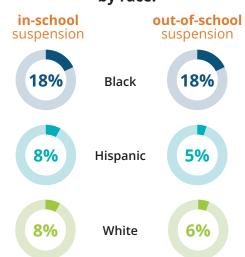


Adults 25-64 facing unemployment



2017-2018 School Discipline

Students who were suspended, by race:



School enrollments in the school year:

