Economic Vitality and Education in the South (EVES)

The South's Pre-Pandemic Position North Carolina, 2019

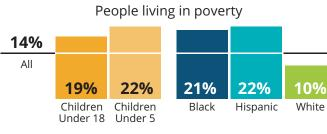


Poverty and Food Insecurity

Children eligible for free or reduced price lunch



56%



Children living in food insecure households



Median Household Income

On average, people of color were paid less than White people.







Childcare and Early Childhood Education

Children under 6 with all caretakers in the workforce

67%

Families who lived in childcare deserts

44%

Four-year-olds enrolled in a public ECE program in 2020

29%

Annual childcare expenses should cost just 7%* of a family's income, but infant care for one child cost



Black household's household's income



White household's income

Grade

82%

74%

80%

income If infant care cost 7% of the region's median income,



just 12 of every 100 families could afford it.

*according to the U.S. Department of Health and Human Services

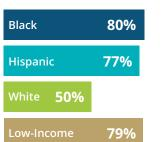
Performance on NAEP*

Below the Proficient Level in 4th Grade

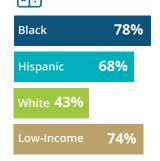





Math



*National Assessment of Educational Progress



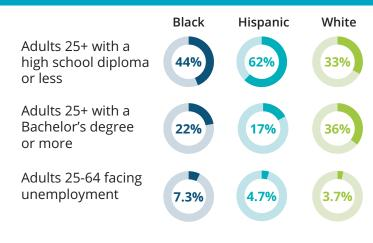


Economic Vitality and Education in the South (EVES)

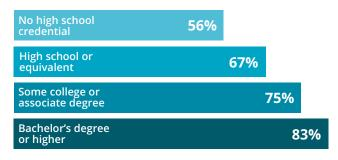
The South's Pre-Pandemic Position North Carolina, 2019



Attainment and the Workforce



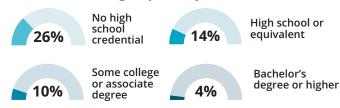
Adults 25-64 with **higher attainment** have a higher employment-to-population ratio — they are more likely to be in the labor force.



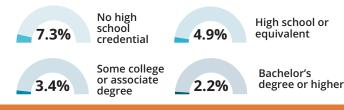
Adults 25+ with lower attainment earn less.



Adults 25+ living in poverty

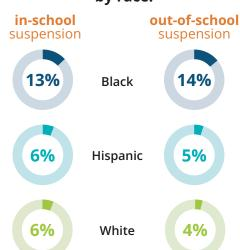


Adults 25-64 facing unemployment



2017-2018 School Discipline

Students who were suspended, by race:



School enrollments in the school year:

