Economic Vitality and Education in the South (EVES)

The South's Pre-Pandemic Position Maryland, 2019

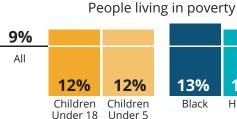


Poverty and Food Insecurity

Children eligible for free or reduced price lunch



46%





Hispanic

White

Children living in food insecure households



Median Household Income

Black

On average, people of color were paid less than White people.







Childcare and Early Childhood Education

Children under 6 with all caretakers in the workforce

73%

Families who lived in childcare deserts

51%

Four-year-olds enrolled in a public ECE program in 2020

45%

Annual childcare expenses should cost just 7%* of a family's income, but infant care for one child cost



of the average Black household's income

21% of the average Hispanic household's income



of the average White household's income

If infant care cost 7% of the region's median income,



just 9 of every 100 families could afford it.

*according to the U.S. Department of Health and Human Services

Below the Proficient Level in (8th)

Performance on NAEP*

Below the Proficient Level in 4th Grade

77%

73%


79%



		×÷
Black	78%	Black
Hispanic	78%	Hispanic
White 52%		White 469
Low-Income	210%	Low-Income

Black	80%
Hispanic	79%
White 50%	
Low-Income	82%

Reading



Grade

*National Assessment of Educational Progress

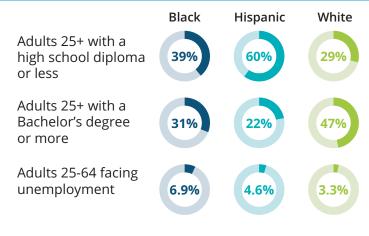
Reading

Economic Vitality and Education in the South (EVES)

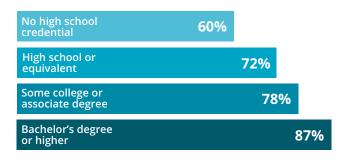
The South's Pre-Pandemic Position Maryland, 2019



Attainment and the Workforce



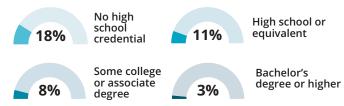
Adults 25-64 with **higher attainment** have a higher employment-to-population ratio — they are more likely to be in the labor force.



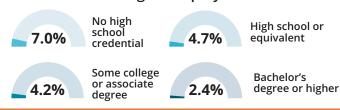
Adults 25+ with lower attainment earn less.



Adults 25+ living in poverty

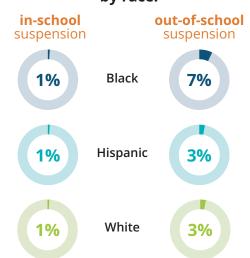


Adults 25-64 facing unemployment



2017-2018 School Discipline

Students who were suspended, by race:



School enrollments in the school year:

