Economic Vitality and Education in the South (EVES)

The South's Pre-Pandemic Position Louisiana, 2019

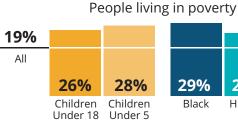


Poverty and Food Insecurity

Children eligible for free or reduced price lunch



53%



29% 25% 13%

Hispanic

White

Children living in food insecure households



Median Household Income

On average, people of color were paid less than White people.



Black: \$32,700



Black

\$42,933



White:

\$61,967

Childcare and Early Childhood Education

Children under 6 with all caretakers in the workforce

68%

Families who lived in childcare deserts

42%

Four-year-olds enrolled in a public ECE program in 2020

44%

Annual childcare expenses should cost just 7%* of a family's income, but infant care for one child cost



of the average Black household's income



Hispanic household's income



of the average White household's income

If infant care cost 7% of the region's median income,



just 20 of every 100 families could afford it.

*according to the U.S. Department of Health and Human Services

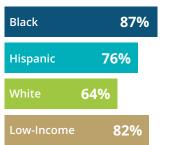
Performance on NAEP*

Below the Proficient Level in 4th Grade







Math



*National Assessment of Educational Progress

86% Black Hispanic 79% 56% Low-Income 80%





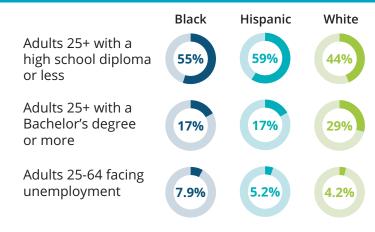
Grade

Economic Vitality and Education in the South (EVES)

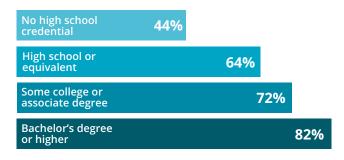
The South's Pre-Pandemic Position Louisiana, 2019




Attainment and the Workforce



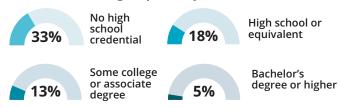
Adults 25-64 with **higher attainment** have a higher employment-to-population ratio — they are more likely to be in the labor force.



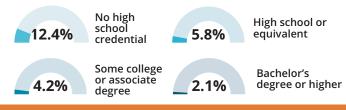
Adults 25+ with lower attainment earn less.



Adults 25+ living in poverty

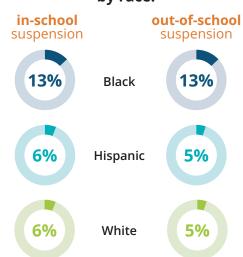


Adults 25-64 facing unemployment



2017-2018 School Discipline

Students who were suspended, by race:



School enrollments in the school year:

